The Cognitive-Affective Neuroscience of the Unconscious

By Dan J. Stein, MD, PhD, Mark Solms, PhD, and Jack van Honk, PhD

ABSTRACT

There is an ongoing debate about how best to conceptualize the unconscious. Early psychodynamic views employed theories influenced by physics to explain clinical material, while subsequent cognitivist views relied on computational models of the mind to explain laboratory data. More recently, advances in cognitive-affective neuroscience have provided new insights into the workings of unconscious cognition and affect. We briefly review some of this recent work and its clinical implications.

CASE REPORT

Indira was a 32-year-old woman who complained of difficulties in her relationships with men. Indira said that she perceives most men as untrustworthy, rarely allowed herself to get close to a man, and then invariably experienced some form of betrayal or hurt. During her first session, she gave a detailed description of a difficult childhood. Her father had a severe drinking problem—when sober, he would be loving and kind; when drunk, he would often be physically or verbally abusive to her mother and herself. In her second session, Indira stated that she had come to see her psychiatrist because of his excellent reputation, but that she was upset that some of his comments at their initial encounter seemed inappropriately critical of her and was unwilling to continue the therapy. Over the next several sessions, she alternated between indicating a sense of attachment to and reliance on her therapist and feeling let down by his words or actions.

COGNITIVE-AFFECTIVE NEUROSCIENCE

Neuroanatomy/Neurochemistry

Psychodynamic theory of the unconscious has scrutinized material produced in therapy in general and the transference, in particular. Researchers interested in the cognitive and affective unconscious have focused instead on laboratory paradigms, such as subliminal perception, implicit cognition, and directed forgetting. Nevertheless, since Freud's efforts to base psychoanalysis in science and Jung's attempts at empirical investigation,¹ there has been interest in scientific data relevant to analytic theory²⁻⁵ and in the reformulation of its concepts using advances in cognitive science.⁶⁻¹⁰

Authors' note: This case is based on an amalgam of the authors' experience.

CNS Spectr 11:8 © MBL Communications Inc.

Dr. Stein is professor and chair of the department of psychiatry at the University of Cape Town in South Africa, and is also on faculty at Mount Sinai School of Medicine in New York City. Dr. Solms is professor of neuropsychology in the department of psychology at the University of Cape Town. Dr. van Honk is professor of psychology in the Affective Neuroscience Section at Utrecht University in the Netherlands.

Disclosure: Dr. Stein has received grant support/honoraria from AstraZeneca, Eli Lilly, GlaxoSmithKline, Lundbeck A/S, Orion, Pfizer, Pharmacia, Roche, Servier, Solvay, Sumitomo, and Wyeth. Drs. Solms and van Honk do not have an affiliation with or financial interest in any organization that might pose a conflict of interest.

Funding/Support: Dr. Stein receives support from the Medical Research Council of South Africa. This work was supported by a grant from the Netherlands Society for Scientific Research (016-005-060) awarded to Dr. van Honk.

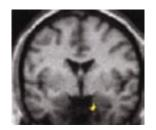
A cognitive-affective neuroscience of the unconscious has been spurred forward by advances in functional imaging. Emotional responses in the absence of conscious perception, for example, are mediated by regions including the amygdala¹¹⁻¹³ and somatosensory association areas (Figure 1).¹⁴ Implicit cognitive learning, on the other hand, is mediated by regions including the striatum.¹⁵ The control of unwanted memories appears associated with increased dorsolateral prefrontal activation and reduced hippocampal activation (Figure 2).¹⁶

A range of other neuroanatomical investigations may also be relevant to modern understanding of unconscious processes.¹⁷⁻²⁴ While a good deal of work has focused on mechanisms that apply across individuals, there is an expanding database of studies²⁵⁻²⁹ documenting individual differences in unconscious cognitive-affective processes and their neurological correlates.²⁵⁻²⁹ Complementing research on the psychobiology of the unconscious, a series of publications³⁰⁻³³ have contributed to understanding the neuronal basis of consciousness.

Work on the molecular pathways involved in mediating key unconscious processes is at an early stage. Nevertheless, there has been some progress, with interest, for example, in the neurochemistry underlying implicit versus explicit memory.^{34,35} Most recently, investigators using pharmacological administration combined with cognitive-affective paradigms or functional magnetic resonance imaging have suggested^{36,37} that monoamine neurotransmitters and steroid hormones^{38,39} play a crucial role in mediating implicit cognitive-affective processes.

FIGURE 1.

Activation in the region of the right amygdala in response to presentation of masked angry faces¹²



Morris JS, Ohman A, Dolan RJ. Conscious and unconscious emotional learning in the human amygdala. *Nature*. 1998;393:467-470. Reprinted by permission from Macmillan Publishers Ltd: *Nature*. 1998;393:467-470, Copyright 1998.

Stein DJ, Solms M, van Honk J. CNS Spectr. Vol 11, No 8. 2006.

Gene/Environment

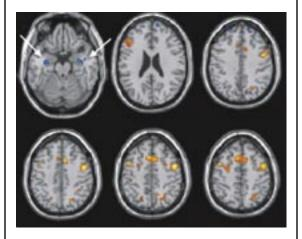
Early writers usually viewed the dynamic unconscious as an unchanging or fixed entity, but with a specific configuration of unconscious drives and defenses emerging in relation to a particular set of circumstances. Subsequent empirical research has suggested that unconscious processes are influenced by both genetic and environmental contributions; individual differences play a role in shaping implicit cognition and affect,²⁵⁻²⁸ and environmental or social information also plays an important role in automatically influencing behavior.⁴⁰

Evolutionary Approaches

Some researchers⁴¹⁻⁴³ have provided evolutionary approaches to psychodynamic constructs. Of particular interest, Reber⁴⁴ has argued that the neurological structures that underpin implicit cognitive-affective processes are evolutionarily older, and preceded those subserving explicit processes (Figure 3). He discusses evidence that the circuits underpinning implicit cognition shows greater

FIGURE 2.

fMRI study of direct forgetting: yellow areas indicate increased activation during suppression trials, while blue areas indicate deactivation during suppression trials, compared with respond trials. White arrows show deactivation of hippocampus during suppression¹⁶



Anderson MC, Ochsner KN, Kuhl B, et al. Neural systems underlying the suppression of unwanted memories. *Science*. 2004;303:232-235. Reprinted with permission from Anderson MC et al. *Science*. 2004;303:232-235. Copyright 2004.

fMRI=functional magnetic resonance imaging. Stein DJ, Solms M, van Honk J. *CNS Spectr.* Vol 11, No 8. 2006. cross-species commonality, emerge earlier in human life, and are less disruptive to dysfunction in disease (eg, during Alzheimer's disease).

CLINICAL IMPLICATIONS

DSM-IV-TR Diagnosis

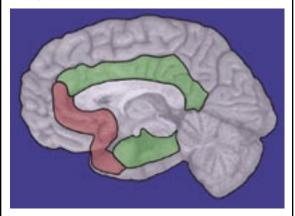
Given the emphasis of current nosological systems on operational definitions, it is not surprising that concepts about the unconscious exert little influence. The term "neurosis" has been dropped from the *Diagnostic and Statistical Manual of Mental Disorders* and there are no disorders of repression. Although current diagnostic systems continue to include a category of dissociative disorders, these are defined in terms of their symptomatology, and without specific reference to the concept of unconscious dissociation that was delineated by Janet and expanded by subsequent authors.⁴⁵

Assessment/Evaluation

There remains a debate between those who believe that psychoanalytic theory provides a basis for much of the current work on unconscious processes, and those who argue that early theory should be jettisoned.^{7,46} Clinical eval-

FIGURE 3.

Limbic neurocircuitry underlying implicit (red) and explicit (green) cognitive-affective processes^{52,53}



Salloway S, Malloy P, Cummings JL. *The Neuropsychiatry of Limbic and Subcortical Disorders*. Washington, DC: American Psychiatric Press; 1997. Adapted with permission from *The Neuropsychiatry of Limbic and Subcortical Disorders*. American Psychiatric Publishing, Inc.

Stein DJ. *Cognitive-Affective Neuroscience of Mood and Anxiety Disorders.* London, England: Martin Dunitz; 2003. Reprinted with permission from Martin Dunitz (Taylor & Francis Books)

Stein DJ, Solms M, van Honk J. CNS Spectr. Vol 11, No 8. 2006.

uation of memories of abuse has been particularly controversial. However, this is increasingly informed by cognitive-affective neuroscience.⁴⁷ There is also controversy about the extent to which different laboratory paradigms actually do measure unconscious processes.⁴⁸ Various scales are informed by the psychoanalytic literature,^{49,50} yet their use tends to be restricted to a narrow research context.

Pharmacotherapy/Psychotherapy

In the past, barbiturates were used to encourage the expression of unconscious motivation.⁵¹ Today, it is possible to speculate about the use of specific pharmacologic agents to influence implicit cognition and affect.^{34,35} From a psychotherapeutid perspective, concepts of the unconscious remain integral in psychodynamic schools, while other methods have a significant interest in reframing earlier constructs. The classic concept of transference for example, has been criticized⁵⁴ and reframed in more cognitive-affective terms.⁵⁵⁻⁵⁷

CONCLUSION

A key debate on the unconscious has reflected a deeper philosophical argument; in approaching the mind, should explanations follow the format of the laws of natural science or is it necessary to couch understanding in terms typically employed in the humanities?⁵⁶ Advances in cognitive-affective neuroscience arguably provide a new basis for incorporating both perspectives; the structure of the brain-mind allows the embodiment of both conscious and unconscious mental processes.^{9,23,59} Such advances have already influenced clinical practice, but their full impact remains to be determined. **CNS**

REFERENCES

- Bilder RM, LeFever FF, eds. Neuroscience of the mind on the centennial of Freud's project for a scientific psychology [theme issue]. Ann N Y Acad Sci. 1998;843.
- Bowers KS, Meichenbaum D. The Unconscious Reconsidered. New York, NY: Wiley, 1984.
- Horowitz MJ, ed. Psychodynamics and Cognition. Chicago, III: University of Chicago Press; 1988.
- Westen D. The scientific status of unconscious processes: is Freud really dead? J Am Psychoanal Assoc. 1999;47:1061-1106.
- 5. Solms M, Turnball O. The Brain and the Inner World. New York, NY: Other Press; 2002.
- Erdelyi MH. Psychoanalysis: Freud's Cognitive Psychology. New York, NY: WH Freeman; 1985.
- 7. Kihlstrom JF. The cognitive unconscious. Science. 1987;237:1145-1151.
- Horowitz MJ. *Psychodynamics and Cognition*. Chicago, Ill: University of Chicago Press; 1988.
- Stein DJ. Psychoanalysis and cognitive science: contrasting models of the mind. J Am Acad Psychoanalysis. 1992;20:543-559.
- Stein DJ. *Cognitive Science and the Unconscious*. Washington, DC: American Psychiatric Press; 1997.

- Whalen PJ, Rauch SL, Etcoff NL, McInerney SC, Lee MB, Jenike MA. Masked presentations of emotional facial expressions modulate amygdala activity without explicit knowledge. *J Neurosci.* 1998;18:411-418.
- Morris JS, Ohman A, Dolan RJ. Conscious and unconscious emotional learning in the human amygdala. *Nature*. 1998;393:467-470.
- Vuilleumier P, Armony JL, Clarke K, et al. Neural response to emotional faces with and without awareness: event-related fMRI in a parietal patient with visual extinction and spatial neglect. *Neuropsychologia*. 2002;40:2156-2166.
- Anders S, Birbaumer N, Sadowski B, et al. Parietal somatosensory association cortex mediates affective blindsight. *Nat Neurosci.* 2004;7:339-340.
- Rauch SL, Savage CR, Alpert NM, et al. Probing striatal function in obsessive compulsive disorder a PET study of implicit sequence learning. *J Neurosci.* 1997;9:568-573.
- Anderson MC, Ochsner KN, Kuhl B, et al. Neural systems underlying the suppression of unwanted memories. *Science*. 2004;303:232-235.
- Solms M. New findings on the neurological organization of dreaming: implications for psychoanalysis. *Psychoanal Q.* 1995;64:43-67.
- Ramachandran VS. The evolutionary biology of self-deception, laughter, dreaming and depression: some clues from anosognosia. *Med Hypotheses*. 1996;47:347-362.
- Vuilleumier P, Sagiv N, Hazeltine E, et al. Neural fate of seen and unseen faces in visuospatial neglect: a combined event-related functional MRI and event-related potential study. *Proc Natl Acad Sci U S A*. 2001;98:3495-3500.
- Vuilleumier P, Mohr C, Valenza N, et al. Hyperfamiliarity for unknown faces after left lateral temporo-occipital venous infarction: a double dissociation with prosopagnosia. *Brain.* 2003;126:889-907.
- 21. Vuilleumier P. Anosognosia: the neurology of beliefs and uncertainties. Cortex. 2004;40:9-17.
- 22. Vuilleumier P. Hysterical conversion and brain function. Prog Brain Res. 2005;150:309-329.
- Berti A, Bottini G, Gandola M, et al. Shared cortical anatomy for motor awareness and motor control. *Science*. 2005;309:488-491.
- de Gelder B, Morris JS, Dolan RJ. Unconscious fear influences emotional awareness of faces and voices. *Proc Natl Acad Sci U S A*. 2005;102:18682-18687.
- Canli T, Sivers H, Whitfield SL, et al. Amygdala response to happy faces as a function of extraversion. *Science*. 2002;296:2191.
- Jackson DC, Mueller CJ, Dolski I, et al. Now you feel it, now you don't: frontal brain electrical asymmetry and individual differences in emotion regulation. *Psychol Sci.* 2003;14:612-617.
- Etkin A, Klemenhagen KC, Dudman JT, et al. Individual differences in trait anxiety predict the response of the basolateral amygdala to unconsciously processed fearful faces. *Neuron*. 2004;44:1043-1055.
- Yoshino A, Kimura Y, Yoshida T, et al. Relationships between temperament dimensions in personality and unconscious emotional responses. *Biol Psychiatry*. 2005;57:1-6.
- Sander K, Roth P, Scheich H. Left-lateralized fMRI activation in the temporal lobe of high repressive women during the identification of sad prosodies. *Brain Res Cogn Brain Res.* 2003;16:441-456.
- Wegner DM, Wheatley T. Apparent mental causation. Sources of the experience of will. Am Psychol. 1999;54:480-492.
- Dehaene S, Naccache L. Towards a cognitive neuroscience of consciousness: basic evidence and a workspace framework. *Cognition*. 2001;79:1-37.
- 32. Crick F, Koch C. A framework for consciousness. Nat Neurosci. 2003;6:119-126.
- 33. Mayr U. Conflict, consciousness, and control. Trends Cogn Sci. 2004;8:145-148.
- Nissen MJ, Knopman DS, Schacter DL. Neurochemical dissociation of memory systems. *Neurology*. 1987;37:789-794.
- Rammsayer TH, Rodewald S, Groh D. Dopamine-antagonistic, anticholinergic, and GABAergic effects on declarative and procedural memory functions. *Brain Res Cogn Brain Res.* 2000;9:61-71.

- Harmer CJ, Shelley NC, Cowen PJ, et al. Increased positive versus negative affective perception and memory in healthy volunteers following selective serotonin and norepinephrine reuptake inhibition. *Am J Psychiatry*. 2004;161:1256-1263.
- Harmer CJ, Hill SA, Taylor MJ, et al. Toward a neuropsychological theory of antidepressant drug action: increase in positive emotional bias after potentiation of norepinephrine activity. Am J Psychiatry. 2003;160:990-992.
- Hermans EJ, Putman P, Baas JM, Koppeschaar HP, van Honk J. Biol Psychiatry. 2006;59:872-874.
- van Honk J, Peper JS, Schutter DJL. Testosterone reduces unconscious fear but not consciously experienced anxiety: implications for the disorders of fear and anxiety. *Biol Psychiatry*. 2005;58:218-225.
- Ferguson MJ, Bargh JA. How social perception can automatically influence behavior. Trends Cogn Sci. 2004;8:33-39.
- Leak GK, Christopher SB. Freudian psychoanalysis and sociobiology: a synthesis. Am Psychol. 1982;37:313-322.
- Lockard JS, Delroy LP. Self-Deception: An Adaptive Mechanism. Englewood Cliffs, NJ: Prentice Hall; 1988.
- Nesse, R M. The evolutionary functions of repression and the ego defenses. J Am Acad Psychoanalysis. 1990;18:260-285.
- Reber AS. Implicit Learning and Tacit Knowledge: An Essay on the Cognitive Unconscious. New York, NY: Oxford University Press; 1993.
- Hilgard ER. Divided Consciousness: Multiple Controls in Human Thought and Action. rev ed. New York, NY: Wiley; 1986.
- Westen D. Implications of developments in cognitive neuroscience for psychoanalytic psychotherapy. *Harv Rev Psychiatry*. 2002;10:369-373.
- Schacter DL. The seven sins of memory. Insights from psychology and cognitive neuroscience. Am Psychol. 1999;54:182-203.
- Maia TV, McClelland JL. A reexamination of the evidence for the somatic marker hypothesis: what participants really know in the lowa gambling task. *Proc Natl Acad Sci U S A*. 2004;101:16075-16080.
- Andrews G, Singh M, Bond M. The Defense Style Questionnaire. J Nerv Ment Dis. 1993;181:246-256.
- Weinberger DA, Davidson MN. Styles of inhibiting emotional expression: distinguishing repressive coping from impression management. *J Personal*. 1994;62:587-613.
- Kavirajan H. The amobarbital interview revisited: a review of the literature since 1966. Harv Rev Psychiatry. 1999;7:153-165.
- Salloway S, Malloy P, Cummings JL. The Neuropsychiatry of Limbic and Subcortical Disorders. Washington, DC: American Psychiatric Press; 1997.
- Stein DJ. Cognitive-Affective Neuroscience of Mood and Anxiety Disorders. London, England: Martin Dunitz; 2003.
- Malmquist CP, Notman MT. Psychiatrist-patient boundary issues following treatment termination. Am J Psychiatry. 2001;158:1010-1018.
- Horowitz MJ. Cognitive Psychodynamics: From Conflict to Character. New York, NY: John Wiley; 2001.
- Westen D, Gabbard GO. Developments in cognitive neuroscience: II. Implications for theories of transference. J Am Psychoanal Assoc. 2002;50:99-134.
- Etkin A, Pittenger C, Polan HJ, et al. Toward a neurobiology of psychotherapy: basic science and clinical applications. J Neuropsychiatry Clin Neurosci. 2005;17:145-158.
- Ricoeur P. Hermeneutics and the Human Sciences: Essays on Language, Action and Interpretation. Cambridge, UK: Cambridge University Press; 1981.
- Lakoff G, Johnson M. Philosophy in the Flesh: The Embodied Mind and Its Challenge to Western Thought. New York, NY: Basic Books; 1999.